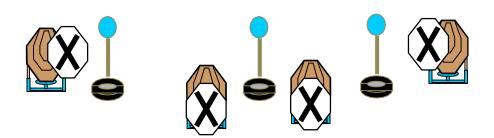
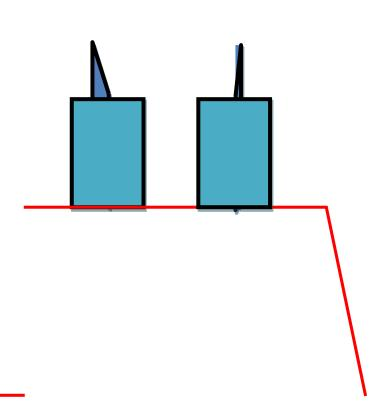


STAGE 1 – SHORT COURSE	ROUNDS TO BE SCORED: 11
TARGETS: 4 IPSC MINI Targets - 3 IPSC Metal Plates	
START POSITION: Standing anywhere inside the	HANDGUN READY CONDITION:
designated area	
PROCEDURE: At the start signal engage targets.	







CLUB DEPORTIVO CENTRO MADRID


STAGE 2 – SHORT COURSE ROUNDS TO BE SCORED: 9

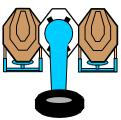
TARGETS: 2 IPSC Targets - 1 IPSC Popper - 4 IPSC Metal Plates

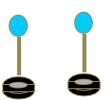
START POSITION: Standing anywhere inside the HANDGUN READY CONDITION:

designated area

PROCEDURE: At the start signal engage targets.







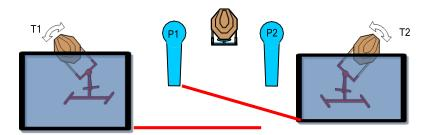




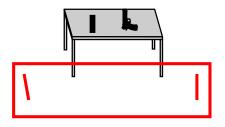
STAGE 3 – SHORT COURSE	ROUNDS TO BE SCORED: 10
TARGETS: 3 IPSC Targets - 2 IPSC Popper - 2 IPSC Metal Plates	
START POSITION: Standing anywhere inside the	HANDGUN READY CONDITION: Flat on the table
designated area.	Chamber and magwell empty - All magazines on the
	table
PROCEDURE: At the start signal engage targets, P1 will activate T2 - P2 will activate T1 - Both targets will	

remain visible at rest.



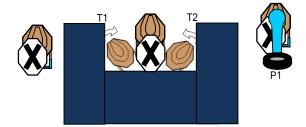








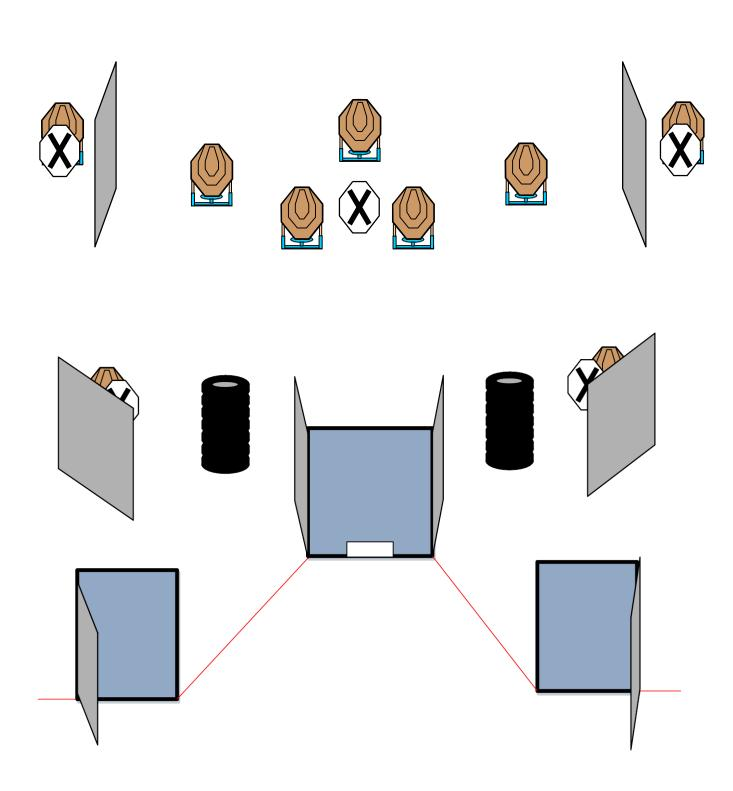
STAGE 4 – SHORT COURSE	ROUNDS TO BE SCORED: 11
TARGETS: 5 IPSC Targets - 1 IPSC Popper	
START POSITION: Heels touching the mark	HANDGUN READY CONDITION:
PROCEDURE: At the start signal engage targets. P1 will activates T1 and T2. Both targets will remain visible at	
rest.	





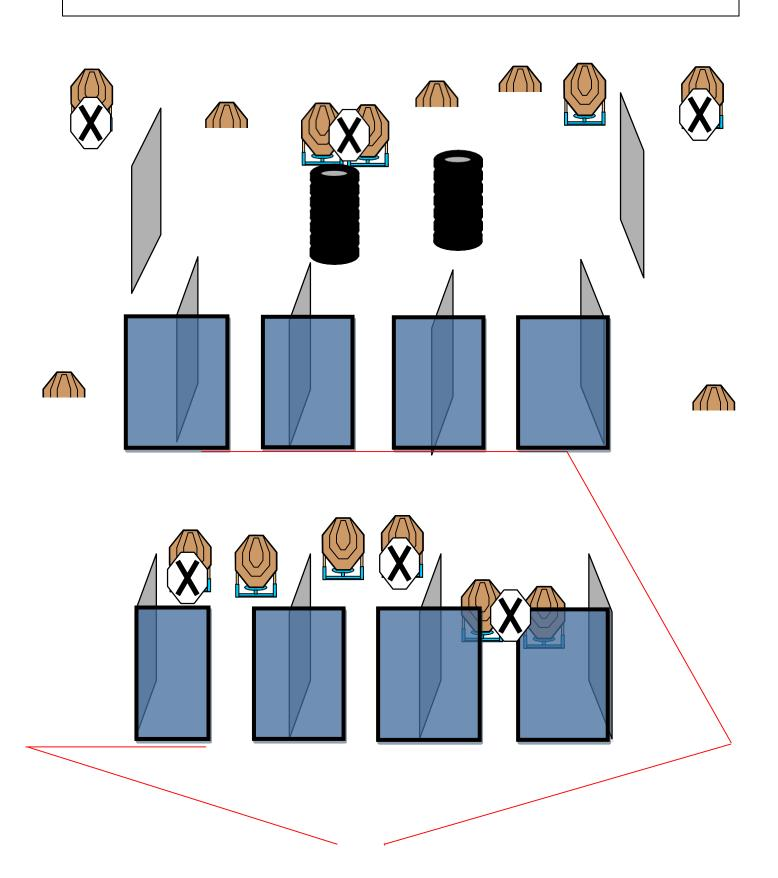


STAGE 5 - MEDIUM COURSE	ROUNDS TO BE SCORED: 18
TARGETS: 9 IPSC Targets	
START POSITION: Standing anywhere inside the designated area	HANDGUN READY CONDITION:
PROCEDURE: At the start signal engage targets.	





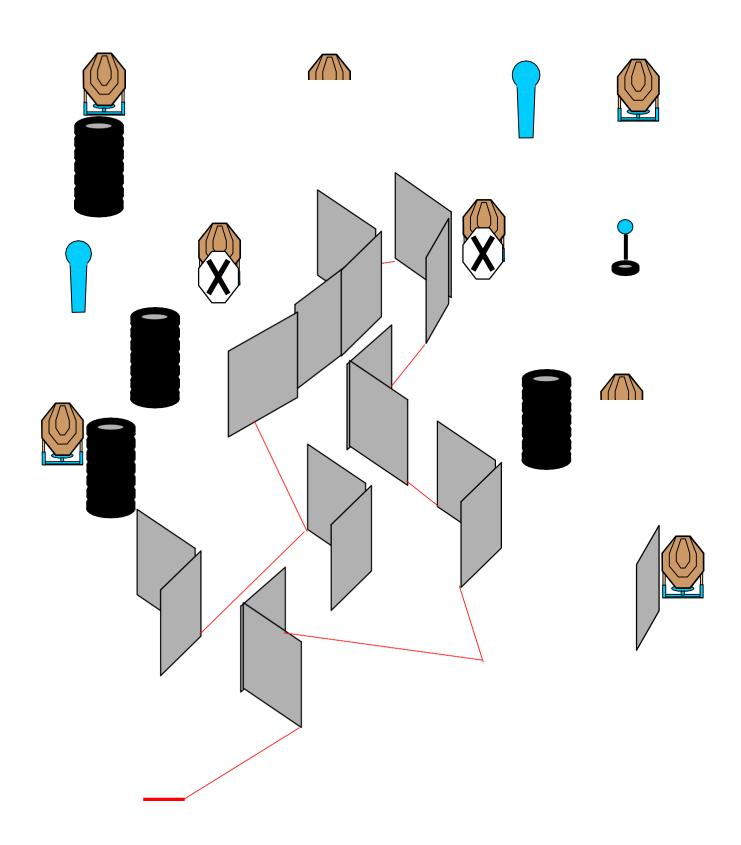
STAGE 6 – LONG COURSE	ROUNDS TO BE SCORED: 32
TARGETS: 16 IPSC Targets	
START POSITION: Heels touching the mark	HANDGUN READY CONDITION:
PROCEDURE: At the start signal engage targets.	





STAGE 7- MEDIUM COURSE **ROUNDS TO BE SCORED: 19**

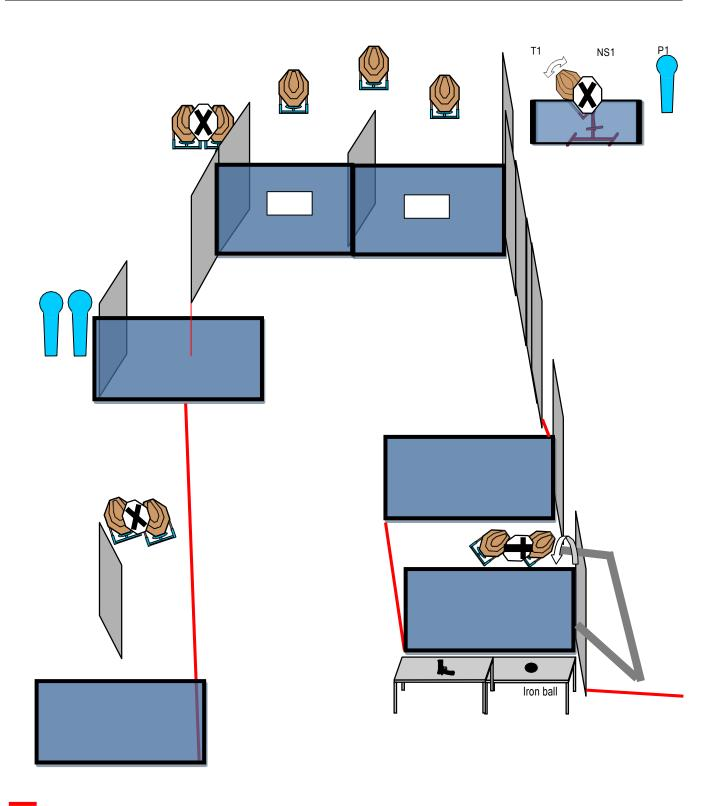
TARGETS: 8 IPSC Targets - 2 IPSC Popper - 1 IPSC Metal Plate
START POSITION: Heels Touching the mark
PROCEDURE: At the start signal engage targets. HANDGUN READY CONDITION:





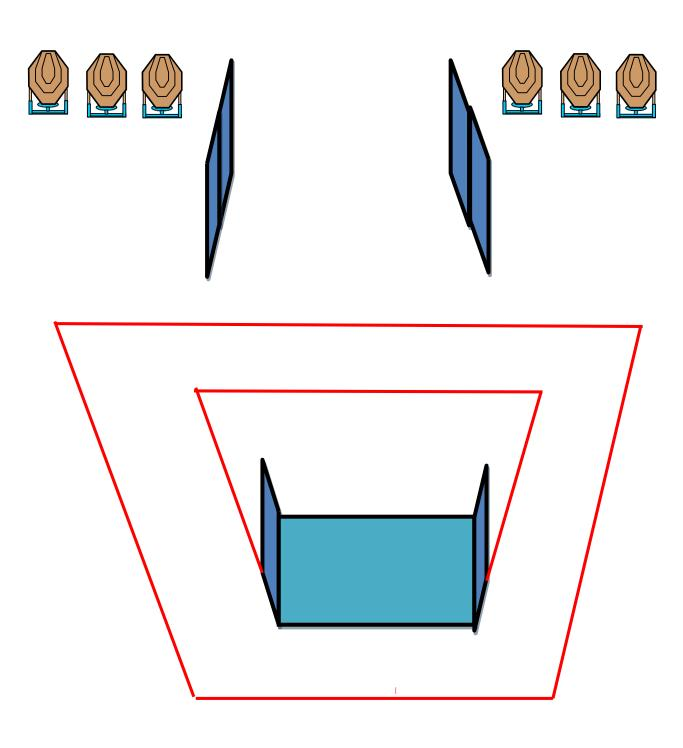
STAGE 8 - MEDIUM COURSE	ROUNDS TO BE SCORED: 23
TARGETS: 10 IPSC MINI Targets - 3 IPSC Popper	
START POSITION: Standing anywhere inside the	HANDGUN READY CONDITION: Loaded flat on the
designated area	table

PROCEDURE: At the start signal engage targets. To activate NS 1, you must introduce the iron ball through the tube. P1 will activate T1- Target will remain visible at rest



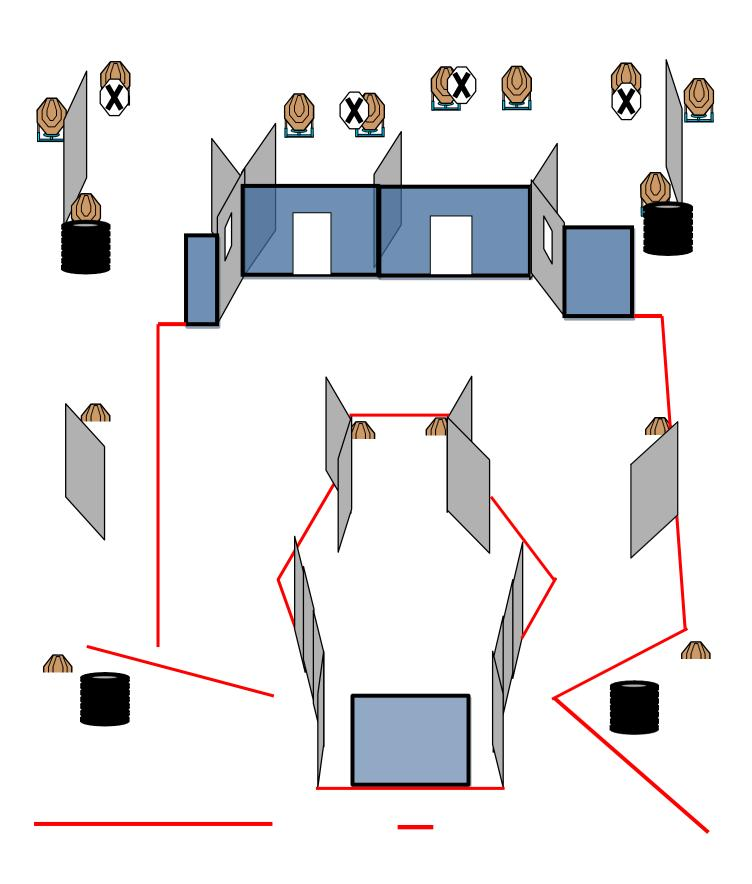


STAGE 9 – SHORT COURSE	ROUNDS TO BE SCORED: 12
TARGETS: 6 IPSC Targets	
START POSITION: Heels touching the mark	HANDGUN READY CONDITION:
PROCEDURE: At the start signal engage targets.	



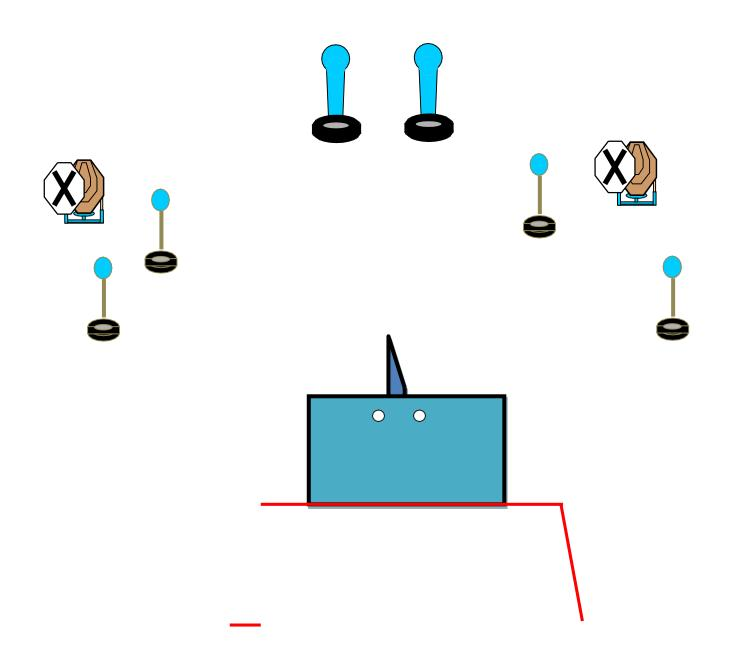


STAGE 10 – LONG COURSE	ROUNDS TO BE SCORED: 32
TARGETS: 16 IPSC Targets	
START POSITION: Heels touching the mark	HANDGUN READY CONDITION:
PROCEDURE: At the start signal engage targets.	





STAGE 11 - SHORT COURSE	ROUNDS TO BE SCORED: 10	
TARGETS: 2 IPSC MINI Targets - 2 IPSC Popper - 4 IPSC Metal Plates		
START POSITION: Hands touching the marks	HANDGUN READY CONDITION:	
PROCEDURE: At the start signal engage targets.		





CLUB DEPORTIVO CENTRO MADRID

STAGE 12 - LONG COURSE **ROUNDS TO BE SCORED: 25**

TARGETS: 11 IPSC Targets - 1 IPSC Popper - 2 IPSC Metal Plates

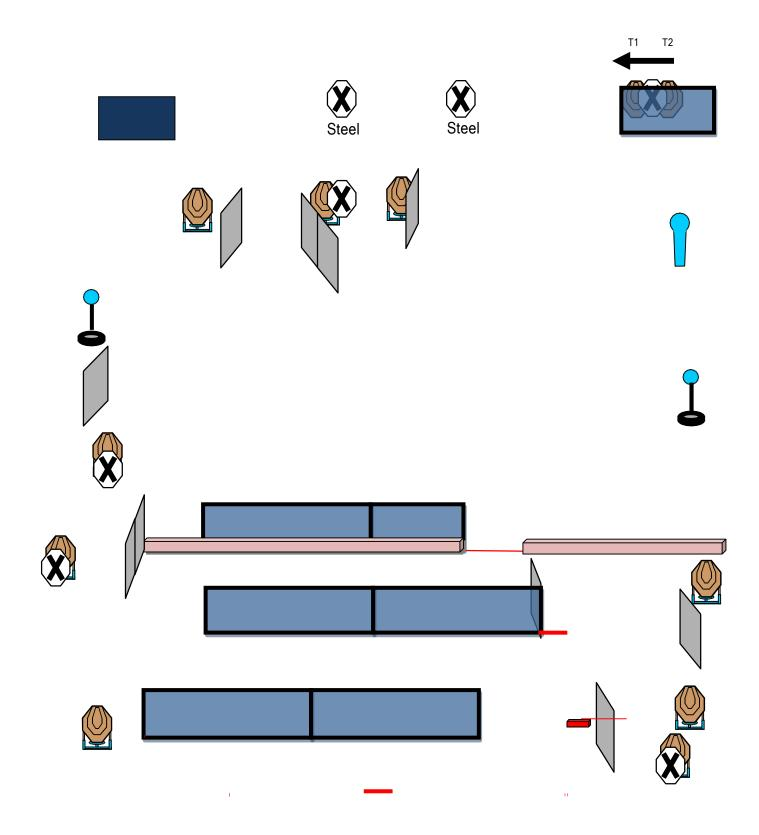
START POSITION: Heels touching the mark

HANDGUN HANDGUN READY CONDITION: Chamber empty,

magazine inserted

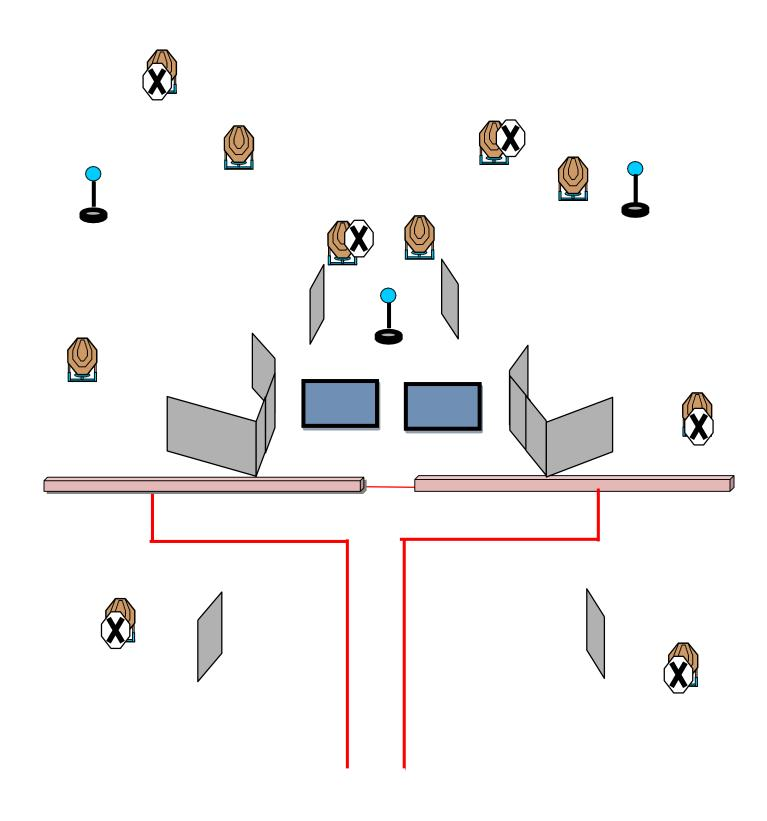
PROCEDURE: At the start signal engage targets. Pull the handle to activate slide targets T1 and T2 - Both

targets will remain visible at rest





STAGE 13 - MEDIUM COURSE	ROUNDS TO BE SCORED: 23
TARGETS: 10 IPSC Targets - 3 IPSC Metal Plates	·
START POSITION: Standing anywhere inside the	HANDGUN READY CONDITION:
designated area	
PROCEDURE: At the start signal engage targets.	•





STAGE 14 – SHORT COURSE ROUNDS TO BE SCORED: 12

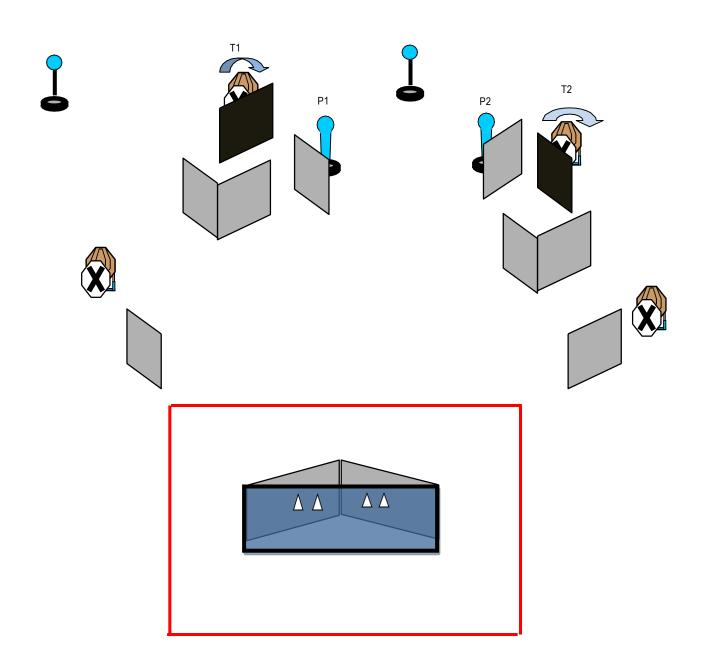
TARGETS: 4 IPSC Targets - 2 IPSC Popper - 2 IPSC Plates

START POSITION: Hands touching left or right HANDGUN READY CONDITION: Chamber empty,

narks magazine inserted

PROCEDURE: At the start signal engage target. P1 will activate T1 - P2 will activate T2 - Both targets will remain

visible at rest.





CLUB DEPORTIVO CENTRO MADRID

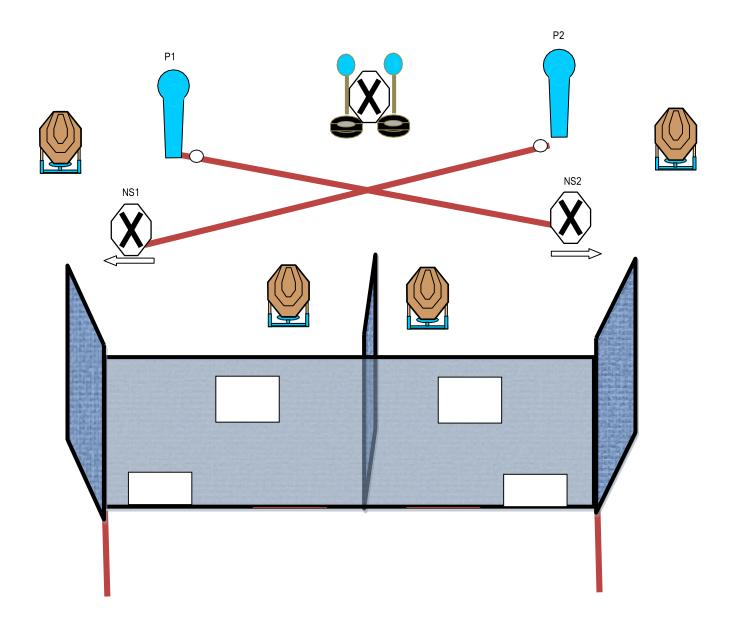
STAGE 15 - SHORT COURSE **ROUNDS TO BE SCORED: 12**

TARGETS: 4 IPSC Targets - 2 IPSC Popper - 2 IPSC Metal Plate

START POSITION: Heels touching the mark

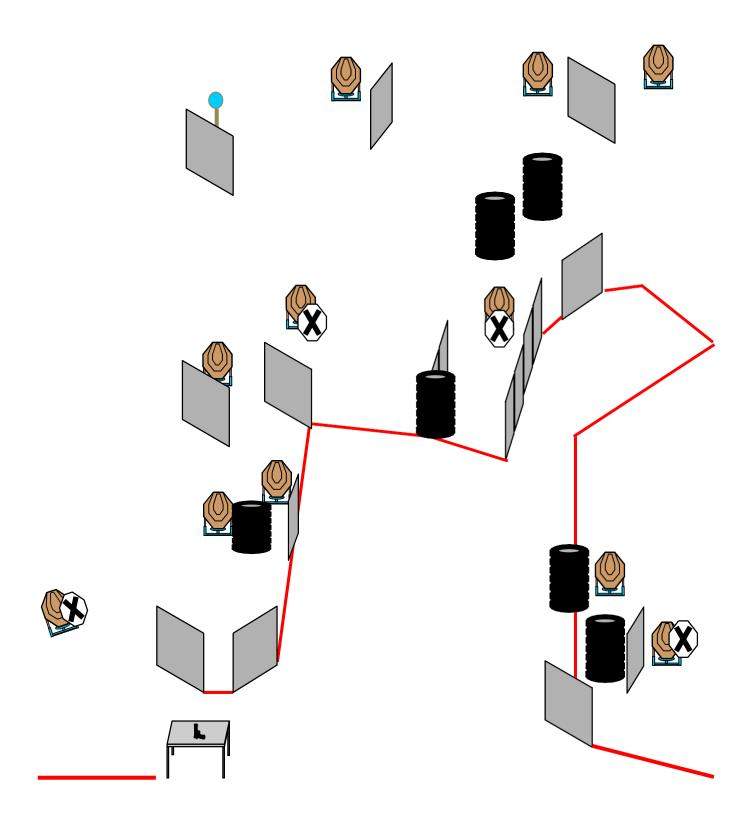
HANDGUN READY CONDITION:

PROCEDURE: At the start signal engage targets. P1 will activate NS 2 - P2 will activate NS 1



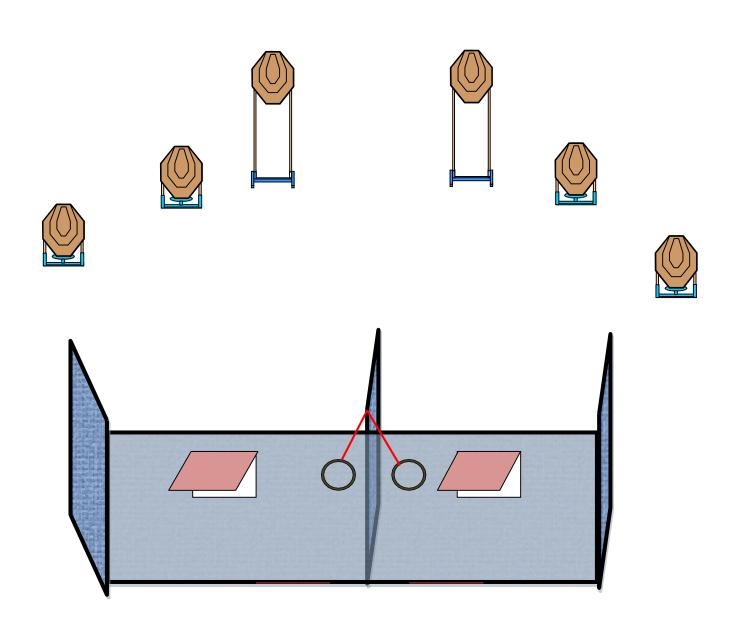


STAGE 16 -MEDIUM COURSE	ROUNDS TO BE SCORED: 23
TARGETS:11 IPSC Targets - 1 IPSC Metal Plates	
START POSITION: Standing anywhere inside the	HANDGUN READY CONDITION: Flat on the table.
designated area	Chamber and magwell empty
PROCEDURE: At the start signal engage targets.	



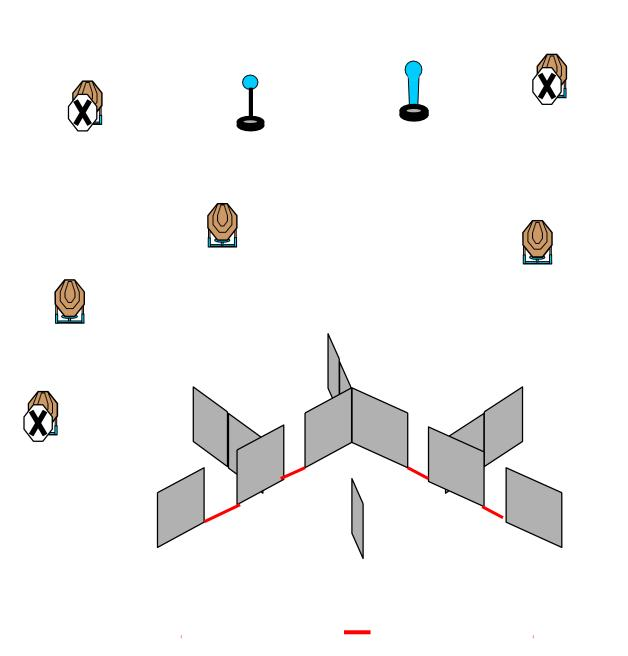


STAGE 17 – SHORT COURSE	ROUNDS TO BE SCORED: 12	
TARGETS: 6 IPSC Targets		
START POSITION: Heels touching the marks	HANDGUN READY CONDITION:	
PROCEDURE: At the start signal engage targets. You must hold with your hand the ring while		



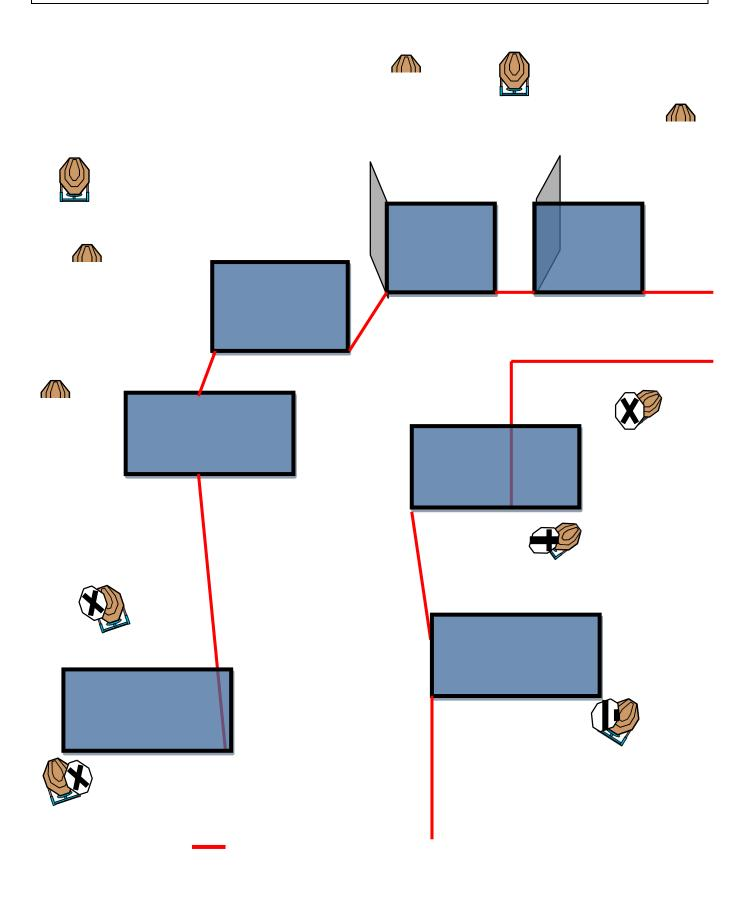


STAGE 18 -MEDIUM COURSE	ROUNDS TO BE SCORED: 18	
TARGETS: 8 IPSC Targets - 1 IPSC Popper - 1 IPSC Metal Plate		
START POSITION: Heels touching the marks	HANDGUN READY CONDITION: Chamber and	
	magwell empty	
PROCEDURE: At the start signal engage targets.		





STAGE 19 - MEDIUM COURSE	ROUNDS TO BE SCORED: 22
TARGETS: 11 IPSC Targets	
START POSITION: Standing anywhere inside the	HANDGUN READY CONDITION:
designated area	
PROCEDURE: At the start signal engage targets.	
Tree de la contra de la congresa de la golo.	





STAGE 20 – SHORT COURSE	ROUNDS TO BE SCORED: 9	
TARGETS: 3 IPSC Targets - 3 IPSC Metal Plates		
START POSITION: Standing anywhere inside the	HANDGUN READY CONDITION:	
designated area		
PROCEDURE: At the start signal engage targets. Pull the rope to activate T1.		
T1 will remain visible at rest		





